

ARTE INTERIOR

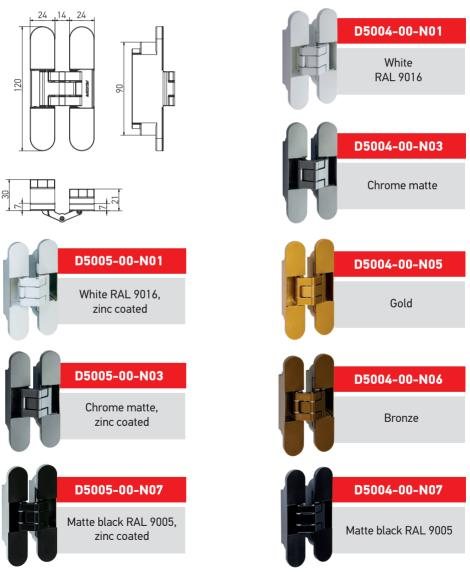


axorindustry.com



CONCEALED INTERIOR DOOR HINGES

Concealed interior door hinges ARTE Interior 24/24×120 for timber and MDF doors, with the possibility of adjustment. Maximum door weight for a set of two hinges up to 60 kg. Quantity in the package: 2 pcs.

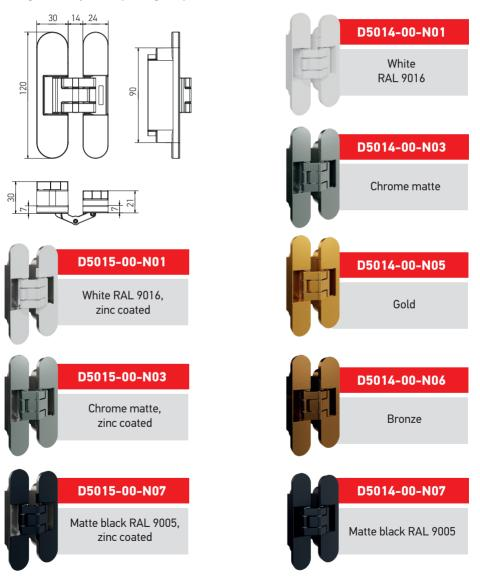


axorindustry.com



CONCEALED INTERIOR DOOR HINGES

Concealed interior door hinges ARTE Interior 30/24×120 for timber and MDF doors, with the possibility of adjustment. Maximum door weight for a set of two hinges up to 60 kg. Quantity in the package: 2 pcs.

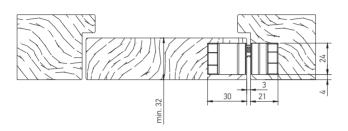


axorindustry.com

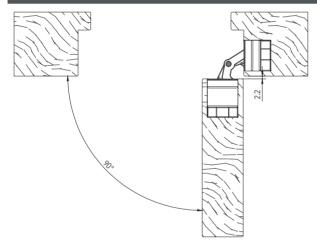


INSTALLATION OF CONCEALED HINGES (24/24×120)

CLOSED

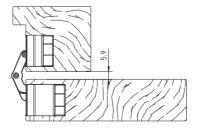


OPENED 90°



OPENED 180°

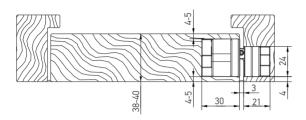






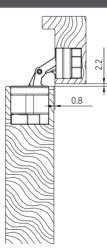
INSTALLATION OF CONCEALED HINGES (30/24×120)

CLOSED



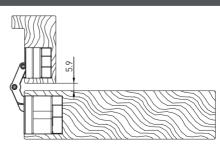
OPENED 90°





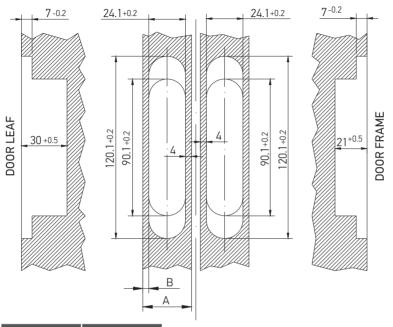
OPENED 180°







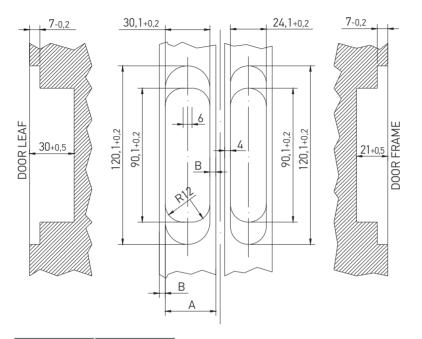
DIMENSIONS FOR MILLING (24/24×120)



A, mm	B, mm
32	4
33	5
34	6
35	7
36	8
37	9
38	10
39	11
40	12
41	13
42	14



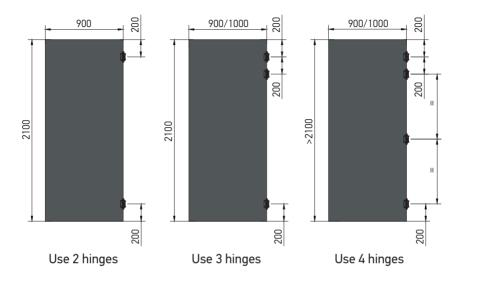
DIMENSIONS FOR MILLING (30/24×120)



A, mm	B, mm	
38	4	
40	5	



INSTALLATION SCHEME



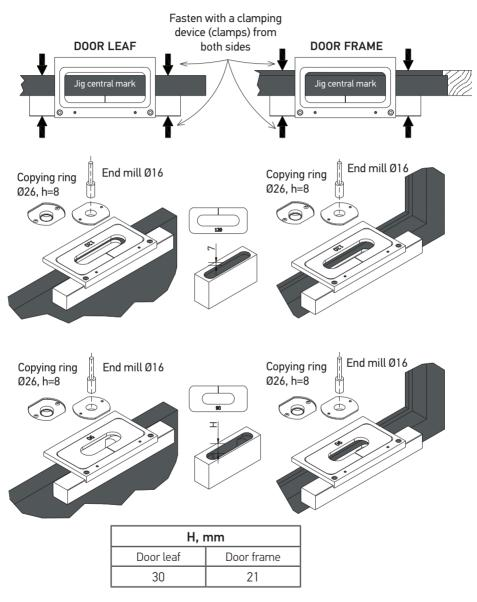
e	>2100	4	4	4	4	4
t, mm	2100	2	2	2	2	3
Door height, mm	2000	2	2	2	2	3
Door	1900	2	2	2	2	3
	1800	2	2	2	2	3
		600	700	800	900	1000

Door width, mm

* Door weight up to 60 kg



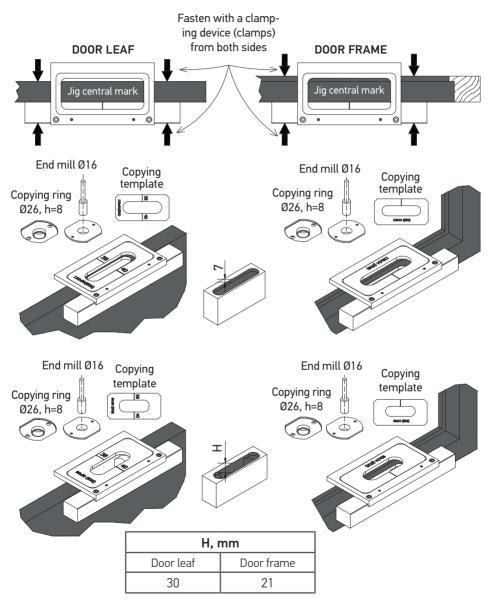
MILLING PROCEDURE (24/24×120)



A7226-00-N03 - milling jig 24 mm



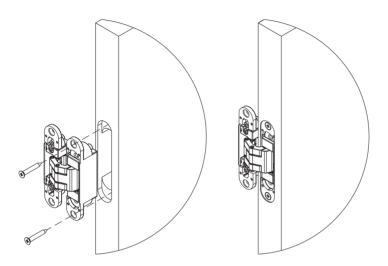
MILLING PROCEDURE (30/24×120)



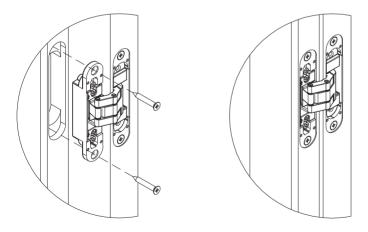
A7226-03-N07 - milling jig, 30/24 mm



INSTALLATION PROCEDURE



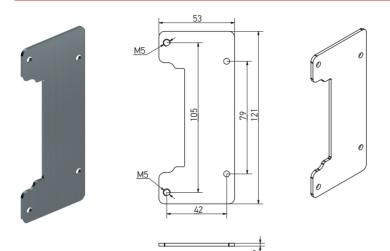
- 1. Install the hinges into the proper grooves on the door leaf, paying attention to the direction of opening (depth 30 mm).
- 2. Fix with screws Ø5 x min. 35.



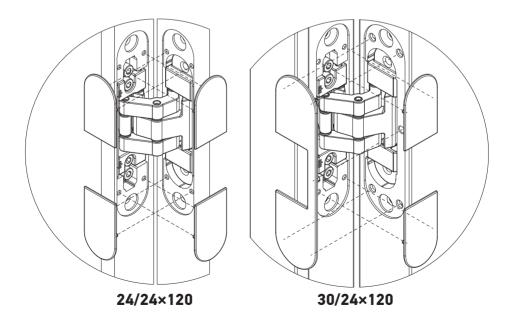
- 3. Install the door leaf on the door frame, inserting the hinges into the proper grooves (21 mm deep).
- 4. Fix with screws Ø5 x min. 25.



MOUNTING PLATE D9001-24-N03

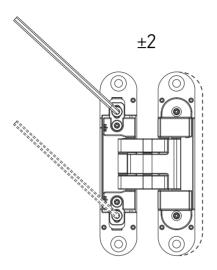


INSTALLATION OF DECORATIVE COVERS





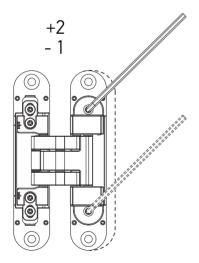
VERTICAL ADJUSTMENT



Within ±2 mm.

Vertical adjustment is carried out on the part of the hinge installed in the door frame. To make the adjustment, it is necessary to loosen the two specified screws with a 3 mm hex key and lift up the door leaf to the required position. Using of a flat screwdriver is allowed, which can be inserted into the groove between the body and the adjustable part of the hinge and used as an additional lever. Holding the door leaf in the required position, tighten the fastening screws.

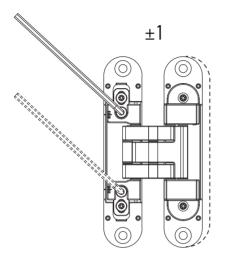
HORIZONTAL ADJUSTMENT



Within +2 mm (toward the hinges) / -1 mm. Horizontal adjustment is carried out on the part of the hinge installed in the door leaf. To make the adjustment, it is necessary to screw in or unscrew the two specified screws, using a 3 mm hex key, thereby setting the door leaf in the required position. It is not allowed to screw in or unscrew only one screw immediately to the extreme position, only sequential screwing.



DEPTH ADJUSTMENT



Within ±1 mm.

Depth adjustment is carried out on the part of the hinge installed in the door frame. To make the adjustment, it is necessary to loosen the two specified screws, using a 3 mm hex key, and then install the door leaf in the required position. After adjustment, tighten the fastening screws.



CERTIFICATES

Hinges were tested in independent certified laboratories and received documents certifying their quality. The quality of AXOR Arte Interior concealed door hinges is confirmed by the quality certificate of the International Institute of Window and Door Technologies ITB. You can download certificates on the website axorindustry.com.



Cope 10	EXAMPLE DATE: CONTRACT DATE: CONTRAC	אסגר
Supercryanama & Procept openny 1 withow Atomatiancest in NP UA-P3.24.54100 Payment al. the Record of independy automation body made: Tarowin with 1 21 Represent 2020a, and 31 Resources 2020a.	PRODUCT: Made to consolid Flog secondities ACCR Mercel TETT SMATC SESCONTION: S	Гарантійний сертифікат
Terre of validay is from Terre of validay is from Terre of validation Terre of validat	Her (TR EALCHOL CLEMENT ENDOLETERS CLEMENT EXTENSION Her (TR EALCHOL CLEMENT ENDOLETERS CLEMENT EXTENSION HER EXTENSION EXTENSION HER EXTENSION HER EXTENSION HER EXTENSION HER EXTENSION HER EXTENSION	5-річна гарантія надається до прихованих петель AXOR ARTE Interior
10.000 m	Loost addression Pix Ex 100 000-AC 2005 Complexit Overoad IBAD-820001-01-0405 2017 Class 2	Унови та тривалість гарантії:
Resentance wearcas ZDTV EN 1932-2018, p. 4, 5 4 Comply with thir regularizations end provide divergence of the control of control of the contr	O T PIECE VIEC 2000-CA2 2000 Constant OwnEntry 4.66A-2000-CA4460 2011 Crists 2 Crists 2 Twell down main 4.66A-2000-CA4460 2011 Crists 3 Crists 3 Exclusion of the chart	Topenhold space crosses 2 points are response, sameword appropri-planety. ANII-INCOLTTP react provide approximation end to prior. Topen the appropriate planets of parts sameword ensemble AVX reports reactions of 3 point. Report Reactions and appropriate provide planets appropriate planets appropriate planets and appropriate planets appropriate planets appropriate planets appropriate planets appropriate planets appropriate planets appropriate planets appropriate plane
Bagedene (v) spazywski TOB «AKCOP IHEACTPI», spx. Coloseas, 6ys. 1, w. Deinpo, Yupaka, 4983 (object exponencement: yr. 15paz, 32, w. Deinpo, Yupaka, 49041)	Lindiana and	exit acceptance in spanic. Uncapation multiple and a service acception service acception of the service of the service acception of the service of the serv
Copresideur assues TOB «AKCOP INDACTPI», xcg CDPICV 37806217 Conference in insued on and Codeseas, Syst. 1, m. Deinge, Yapalisa, 43983	Security Pielon 103 2001-AC 20081 1825. Class 1 Virge grade Pielon 102 2000-AC 20081 1825. Class 10 Hinge grade Pielon 102 2000-AC 20081 1825. Class 10	macrine drigen verei anac, a tananna drige nei naueropenene, nei addrigeantean papageere verein tananaa vacy i inconyte spoetere pa argane roespectre antregy tildo apyreact y seecapataele, ap nei antrease es dyreado estimutors many.
Australia degradaria franceserias en indegrada estado figural esta	The start works and a first start of the sta	Bern glass take of gamma express year draws are noted faithful and one of the start
Concessor Concessor	Construction and the second seco	A management of the straight o
Creation of the standing of th		

Every month, 2% of the sales of concealed hinges is donated to the collection for mobile frontline hospitals







AXOR INDUSTRY LLC 49041, Dnipro, Pratsi Ave., 32

axorindustry.com



A CONTRACTOR OF CALLS

FIXOR

instagram.com/axor_live



facebook.com/AxorIndustry



infoaxor@axorindustry.com



+38 067 55 42 777 Viber (for messages only)